ANEL ELEKTRİK Investor Prensentation December 2021

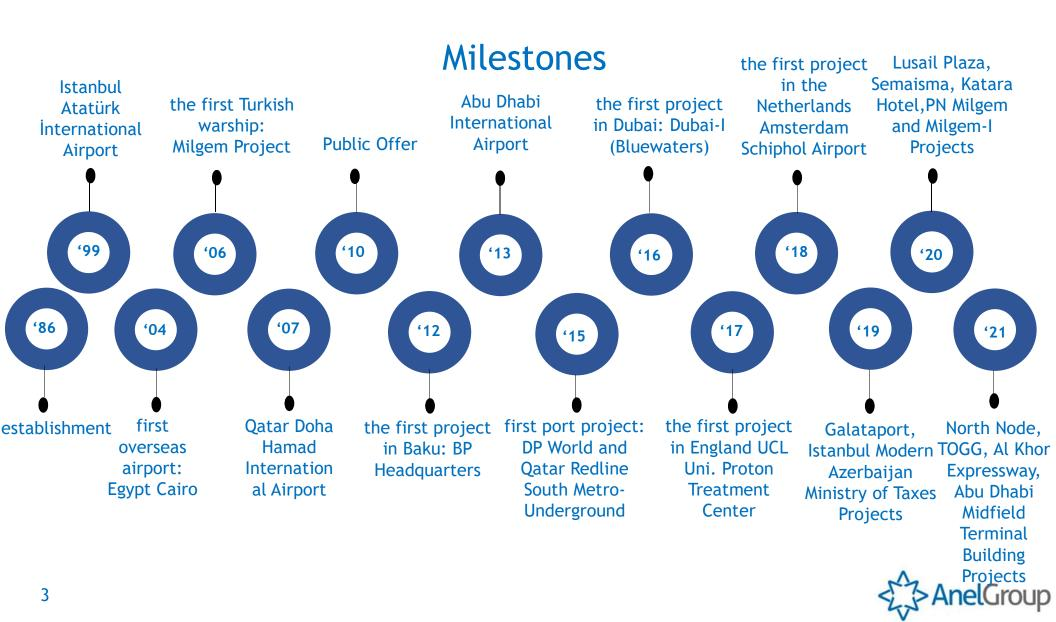




Overview

- Founded in 1986
- Public offer 2010 "ANELE"
- Revenue (2021) 111 million \$
- 2.408 employees
- 7 subsidiaries 4 overseas branches
- 3 continents 14 countries 200+ projects

14 countries, experience in 16 different project types AnelGroup



Business Segments





Electric and mechanic contracting operations, management and maintenance services

- Airports
- Roads
- Tunnels and Railway Systems
- Ports
- Hospitals
- Business Centers
- Shopping Malls

2 Real Estate

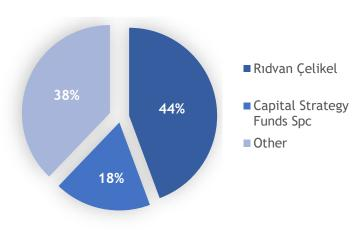


The construction and Anel of management Business Center in Ümraniye, where Anel Group headquarters is located



Shareholder Structure

Subsidiaries & Branches



Subsidiaries	Country	Areas of Operations	Ratio(%)
Anel Yapı Gayrimenkul A.S.	Turkey	Real Estate Purchase and Sale	52,5
Anel Marin Gemi Elektrik Elektronik Sistemleri	Turkey	Marine Electrical-Electronic Systems	93
Anelmep Maintenance & Operations LLC	Qatar	Design, Contracting and Maintenance	49
Anel Emirates General Contracting Limited LLC	UAE	Electrical, Mechanical Contracting	49
Anel Engineering & Contracting LTD	England	Electrical, Mechanical Systems	100
Anel Telekomünikasyon Elektronik Sistemleri San.	Turkey	Telecommunications, Electronics	96,61
Anel Dar Libya Constructing& Services LLC	Libya	Electrical Contracting	65
Provide and			
Branches	Country	Areas of Operations	
Amsterdam	The Netherlands	Electrical, Mechanical Contracting	
Baku	Azerbaijan	Electrical, Mechanical Contracting	
Doha	Qatar	Electrical, Mechanical Contracting	
Moskova	Russia	Electrical, Mechanical Contracting	

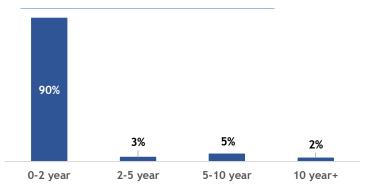


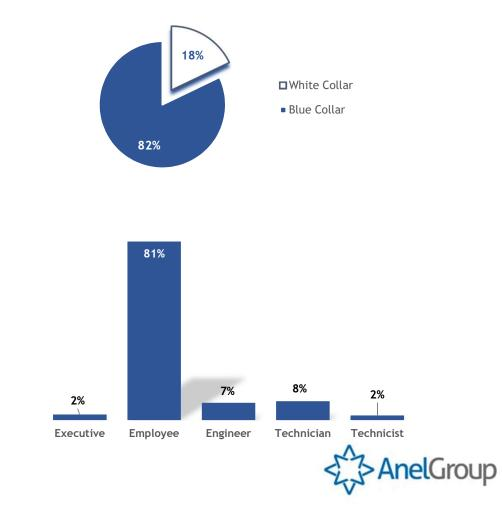
Shareholder

Human Resources Profile

Number of Employees 3.731 3.079 1.894 805 805 805 2017 2018 2019 2020 2021

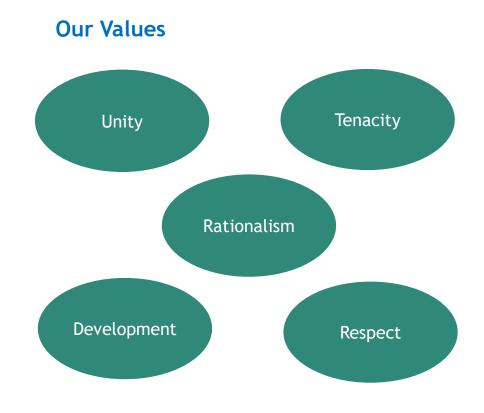
Presedence





Our Objective

Creating change in the world by doing our job in the best way possible, continuously improving upon our engineering techniques, respecting the environment we work in and supporting the works that provide local and social benefit.



AnelGroup

Why Us



Strong and sustainable relationships with our employees, clients, suppliers and all other stakeholders



Innovative Engineering with Our Experienced Team

Innovative engineering solutions for challenging, large-scale projects



Strategic Management of Human Resources

Expert and competent management team



Standard of High Quality

Industry regulations and proper documentation procedures to ensure the highest standards of quality Safety

Trainings, risk assessment studies and emergency action plans for employee health and safety




Effective Cost and Management Planning

Resource Management Planning System and strong planning structure



Turn-key electrical and mechanical engineering solutions for large-scale projects






Engineering in projects that require expertise in every aspect The ability to do business in different geographies

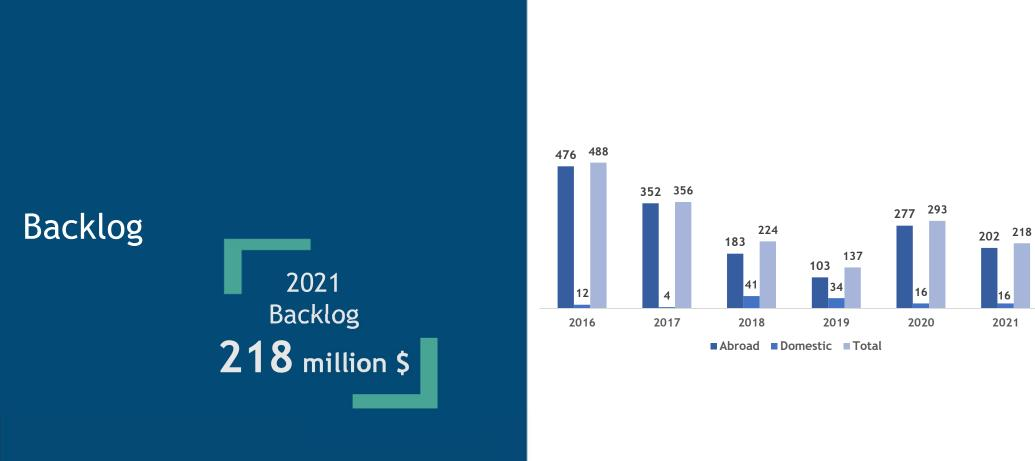
Continuous and strong collaborations with sector leaders

Effective cost management, planning and tracking in project management

Innovative construction technologies Strong supply network Experienced engineer A team

Ongoing Projects

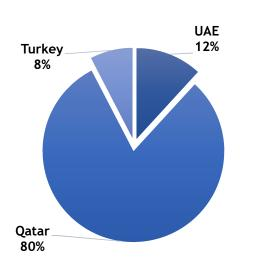






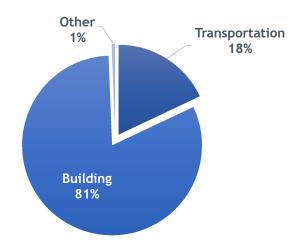
Backlog Breakdown

By Country



2-3 years average project completion period

Project Types





Segment Reporting

(Mio TRY) Before Elimination	Contracting	Real Estate
Revenue	926,6	19,6
Gross Profit/Loss	-81,0	17,6
EBITDA	-76,7	72,6
EBITDA Margin	-8,3%	371,4%
Total Assets	4.482,4	361,9
Total Revenue Share	%94,3	%2,0
Total Assets Share	% 89,6	%7,2

14

Summary Balance Sheet (TRY)	2021	2020	2019
Current Assets	1.820.920.922	1.275.969.640	1.056.120.784
Non-Current Assets	1.434.280.903	342.016.658	383.020.709
Total Assets	3.255.201.825	1.617.986.298	1.439.141.493
Short-Term Liabilities	2.418.695.953	1.034.189.723	768.425.086
Long-Term Liabilities	191.539.880	141.345.563	163.186.710
Total Liabilities	2.610.235.833	1.175.535.286	931.611.796
Equity	644.965.992	442.451.012	507.529.697
Total Liabilites	3.255.201.825	1.617.986.298	1.439.141.493
Ratios			
Current Ratio	0,75	1,23	1,37
Short-Term Debt / Equity	3,75	2,34	1,51
Short-Term Financial Debt / Total Financial Debt	0,84	0,78	0,66
Asset Turnover Ratio	0,30	0,46	0,72
Total Equity/Total Assets	0,20	0,27	0,35
Fixed Assets/Total Assets	0,44	0,21	0,27

SUMMARY BALANCE SHEET



Summary Income Statement (TRY)	2021	2020
Revenue	981.163.411	739.213.003
Gross Profit /Loss	-60.277.263	-64.809.029
Operating Profit/Loss	-24.726.760	-86.349.274
EBITDA	-17.122.465	-79.410.641
Net Period Profit/Loss	-123.026.436	-142.173.131
Profit Margins (%)		
EBIT	-2,52%	-11,68%
EBITDA	-1,75%	-10,74%
Net Profit/Loss	-12,54%	-19,23%

SUMMARY INCOME STATEMENT



Disclaimer

"Certain statements contained in this presentation may be considered "forward-looking statements". Our forward-looking statements generally contain words such as "estimate", "project", "predict", "believe", "expect", "anticipate", "potential", "plan", "goal", "will" or other words which mean the uncertainty of future events. These forward-looking statements are based on our current expectations, estimates and assumptions and are subject to certain risks and uncertainties. Although Anel Elektrik believes that the expectations reflected in our forward-looking statements are reasonable at this time, actual results could differ materially from those projected or assumed in any of our forward-looking statements. Therefore, Anel Elektrik disclaims any obligation to update these statements, and we caution you not to rely on them unduly."



Adress: Anel İş Merkezi, Saray Mah. Site Yolu Caddesi, No:5/4 34768 Ümraniye / ISTANBUL / TURKEY

Tel +90 216 636 20 00

E-mail: anel@anelgroup.com

www.anelgroup.com www.linkedin.com/company/anel-group

