ANEL ELEKTRİK

Investor Prensentation June 2023





Overview

- Founded in 1986
- Public offer 2010 "ANELE"
- Revenue (2023 Q2) 37 million \$
- 562 employees
- 8 subsidiaries 3 overseas branches
- 3 continents 14 countries 200+ projects







Business Segments





Electric and mechanic contracting operations, management and maintenance services

- Airports
- Roads
- Tunnels and Railway Systems
- Ports
- Hospitals
- Business Centers
- Shopping Malls



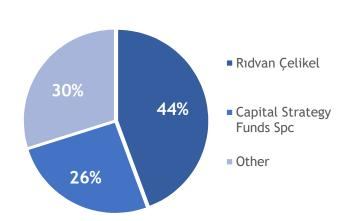


The construction and Anel of management **Business** Center in Ümraniye, where Anel Group headquarters is located



Shareholder Structure

Subsidiaries & Branches

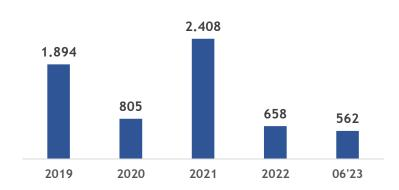


| | 6 | | Shareholder |
|--|-------------|---|-------------|
| Subsidiaries | Country | Areas of Operations | Ratio(%) |
| Anel Yapı Gayrimenkul A.S. | Turkey | Real Estate Purchase and Sale | 52,5 |
| Anel Marin Gemi Elektrik Elektronik Sistemleri | Turkey | Marine Electrical-Electronic Systems | 93 |
| Anelmep Maintenance & Operations LLC | Qatar | Design, Contracting and Maintenance | 49 |
| Anel Emirates General Contracting- Sole Proprietorship LLC | UAE | Electrical, Mechanical Contracting | 100 |
| Anel Consultancy & Engineering LLC (Indirect Subsidiary) | UAE | Electrical, Mechanical Contracting | 49 |
| Anel Engineering & Contracting LTD | England | Electrical, Mechanical Systems | 100 |
| Anel Telekomünikasyon Elektronik Sistemleri San. | Turkey | Telecommunications, Electronics | 96,61 |
| Anel Dar Libya Constructing& Services LLC | Libya | Electrical Contracting | 65 |
| | | | |
| Branches | Country | Areas of Operations | |
| Amsterdam | The | Electrical, Mechanical | |
| | Netherlands | Contracting | |
| Baku | Azerbaijan | Electrical, Mechanical Contracting | |
| Doha | Qatar | Electrical, Mechanical Contracting | |

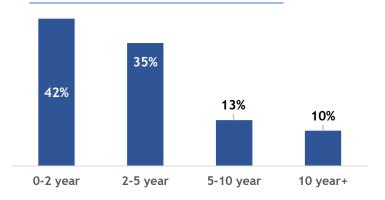


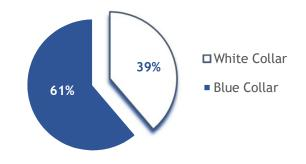
Human Resources Profile

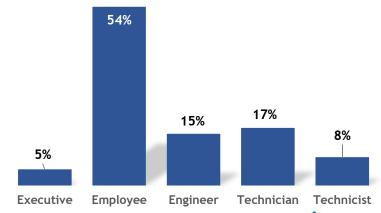
Number of Employees



Presedence



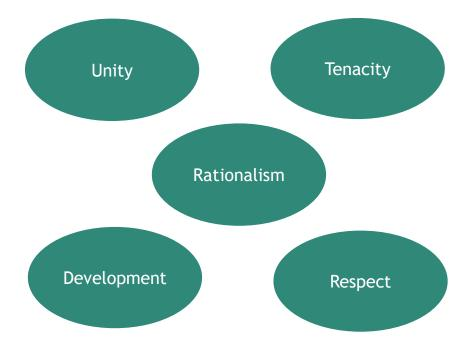




Our Objective

Creating change in the world by doing our job in the best way possible, continuously improving upon our engineering techniques, respecting the environment we work in and supporting the works that provide local and social benefit.

Our Values





Why Us



Continuity

Strong and sustainable relationships with our employees, clients, suppliers and all other stakeholders



Innovative Engineering with Our Experienced Team

Innovative engineering solutions for challenging, large-scale projects



Strategic Management of Human Resources

Expert and competent management team



Standard of High Quality

Industry regulations and proper documentation procedures to ensure the highest standards of quality



Safety

Trainings, risk assessment studies and emergency action plans for employee health and safety



Effective Cost and Management Planning

Resource Management Planning System and strong planning structure



Turn-key electrical and mechanical engineering solutions for large-scale projects















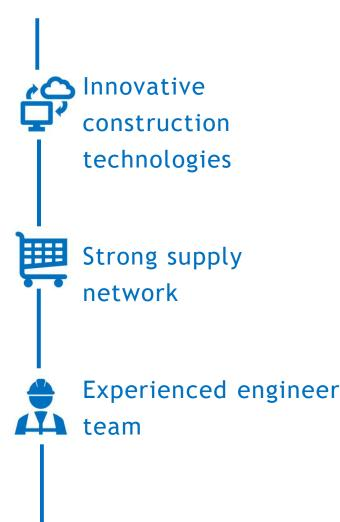


Engineering in projects that require expertise in every aspect

The ability to do business in different geographies

Continuous and strong collaborations with sector leaders

Effective cost management, planning and tracking in project management





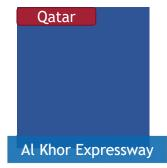
Ongoing Projects













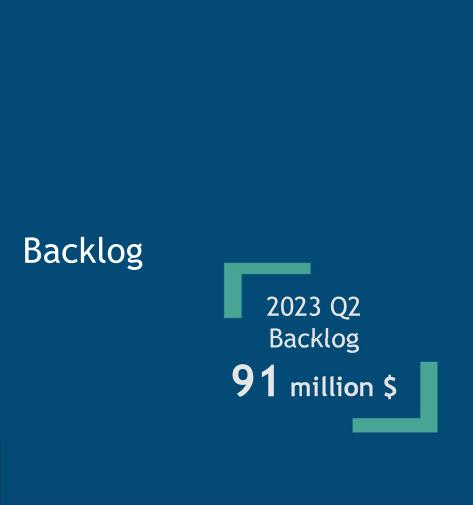


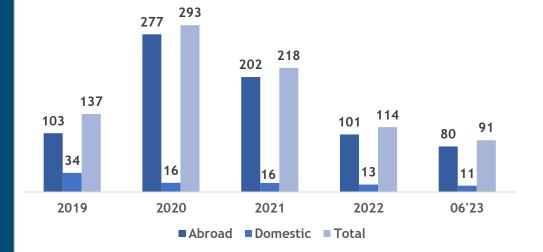




* Images without employer approval cannot be shared.



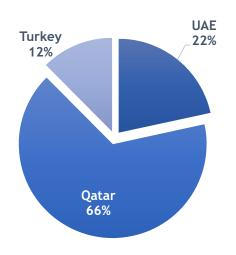






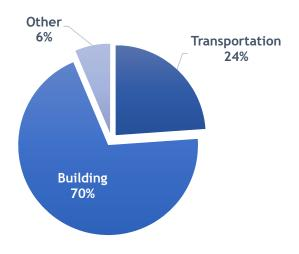
Backlog Breakdown

By Country



2-3 years average project completion period

Project Types





Segment Reporting

| (Mio TRY) Before Elimination | Contracting | Real Estate |
|---------------------------------|-------------|-------------|
| Revenue | 671,6 | 20,6 |
| Gross Profit/Loss | 33,7 | 16,8 |
| EBITDA | -9,6 | 14,1 |
| EBITDA Margin | -1,4 % | 68,7 % |
| Total Assets | 7.413,6 | 1.117,7 |
| | | |
| Total Revenue Share | 92,8 % | 2,8% |
| Total Assets Share | 84,7 % | 12,8% |



| Summary Balance Sheet (TRY) | 2023/06 | 2022 | 2021 |
|--|---------------|---------------|---------------|
| Current Assets | 2.859.346.611 | 2.313.166.457 | 1.820.920.922 |
| Non-Current Assets | 3.176.555.684 | 2.585.607.715 | 1.434.280.903 |
| Total Assets | 6.035.902.295 | 4.898.774.172 | 3.255.201.825 |
| Short-Term Liabilities | 3.723.893.137 | 3.070.940.317 | 2.064.151.191 |
| Long-Term Liabilities | 1.067.825.830 | 782.390.843 | 546.084.642 |
| Total Liabilities | 4.791.718.967 | 3.853.331.160 | 2.610.235.833 |
| Equity | 1.244.183.328 | 1.045.443.012 | 644.965.992 |
| Total Liabilites | 6.035.902.295 | 4.898.774.172 | 3.255.201.825 |
| Ratios | | | |
| Current Ratio | 0,77 | 0,75 | 0,88 |
| Short-Term Debt / Equity | 2,12 | 2,02 | 2,04 |
| Short-Term Financial Debt / Total Financial Debt | 0,93 | 0,94 | 0,84 |
| Asset Turnover Ratio | 0,12 | 0,51 | 0,30 |
| Total Equity/Total Assets | 0,21 | 0,21 | 0,20 |
| Fixed Assets/Total Assets | 0,53 | 0,53 | 0,44 |

SUMMARY BALANCE SHEET



| Summary Income Statement (TRY) | 2023/06 | 2022/06 |
|--------------------------------|--------------|---------------|
| Revenue | 723.577.091 | 1.235.953.063 |
| Gross Profit /Loss | 59.758.664 | 31.903.272 |
| EBIT | 8.413.195 | 1.811.631 |
| EBITDA | 12.347.636 | 6.624.359 |
| Net Period Profit/Loss | -123.281.985 | -68.435.854 |
| Profit Margins (%) | | |
| Gross Profit /Loss | 8,26% | 2,58% |
| EBIT | 1,16% | 0,15% |
| EBITDA | 1,71% | 0,54% |
| Net Profit/Loss | -17,04% | -5,54% |

SUMMARY INCOME STATEMENT



Disclaimer

"Certain statements contained in this presentation may be considered "forward-looking statements". Our forward-looking statements generally contain words such as "estimate", "project", "predict", "believe", "expect", "anticipate", "potential", "plan", "goal", "will" or other words which mean the uncertainty of future events. These forward-looking statements are based on our current expectations, estimates and assumptions and are subject to certain risks and uncertainties. Although Anel Elektrik believes that the expectations reflected in our forward-looking statements are reasonable at this time, actual results could differ materially from those projected or assumed in any of our forward-looking statements. Therefore, Anel Elektrik disclaims any obligation to update these statements, and we caution you not to rely on them unduly."



Adress: Anel İş Merkezi, Saray Mah. Site Yolu Caddesi, No:5/4 34768 Ümraniye / ISTANBUL / TURKEY

Tel +90 216 636 20 00

E-mail: anel@anelgroup.com

www.anelgroup.com www.linkedin.com/company/anel-group

